Other Names

## Mathematics

June 2018 Paper 2 (Calculator Allowed) Part 2 (Second half of the paper) Edexcel Higher Tier

Time: 45 minutes

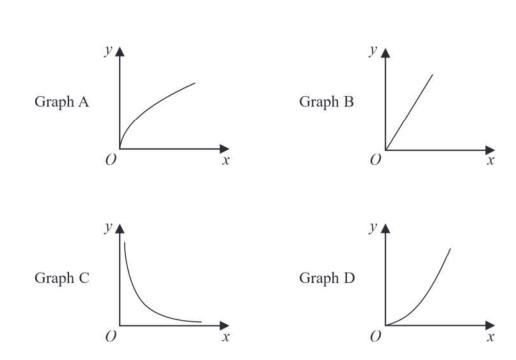
Q	Topic	Max Mark	My Marks
12	Direct and Inverse Proportion Graphs	2	
13	Circle Theorems	4	
14	Gradient at a Point (drawing a tangent)	3	
15	Conditional Probability	5	
16	Equation of a Circle, Simultaneous Equations on a Graph	5	
17	Histograms	4	
18	3d Trigonometry	4	
19	Volume and Surface Area of a Sphere	5	
20	Surds, Rationalise the Denominator	2	
21	Bounds, Compound Measures (Density)	5	
	Total	39	

For worked solutions and video solutions visit mathsgenie.co.uk

## **BLANK PAGE**



12



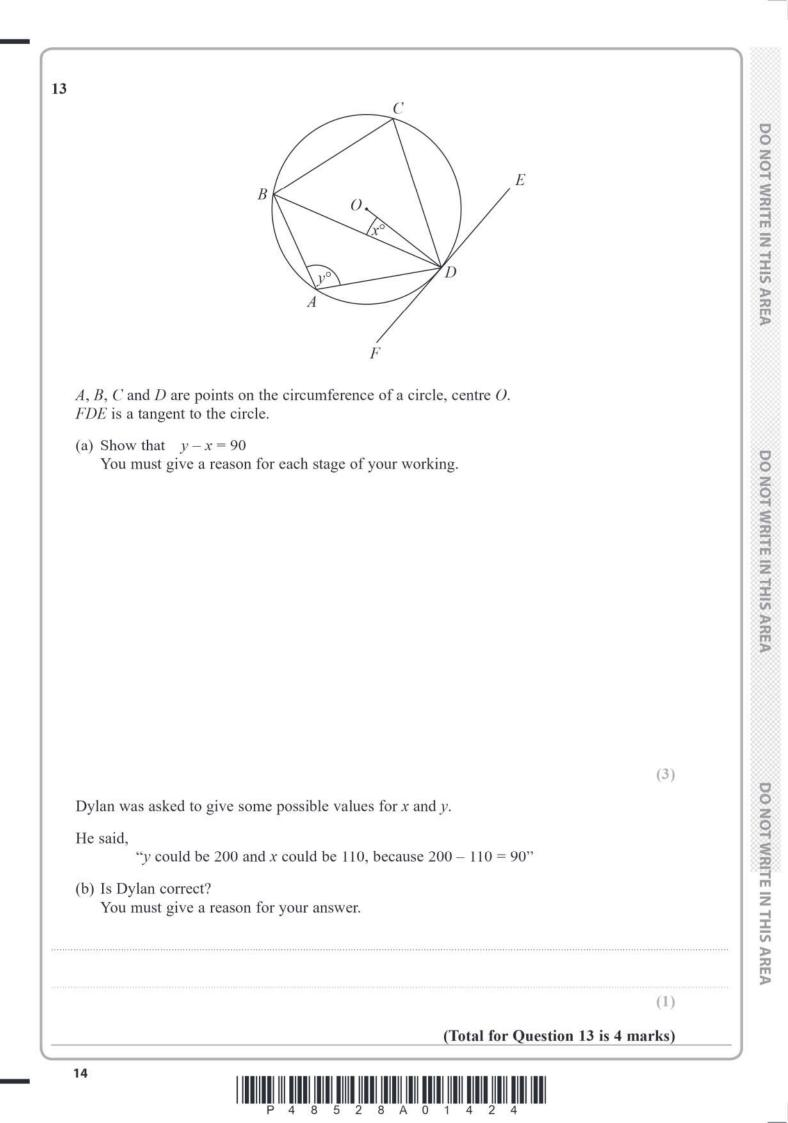
The graphs of y against x represent four different types of proportionality. Match each type of proportionality in the table to the correct graph.

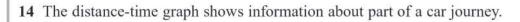
Type of proportionality	Graph letter
$y \propto x$	
$y \propto x^2$	
$y \propto \sqrt{x}$	
$y \propto \frac{1}{x}$	

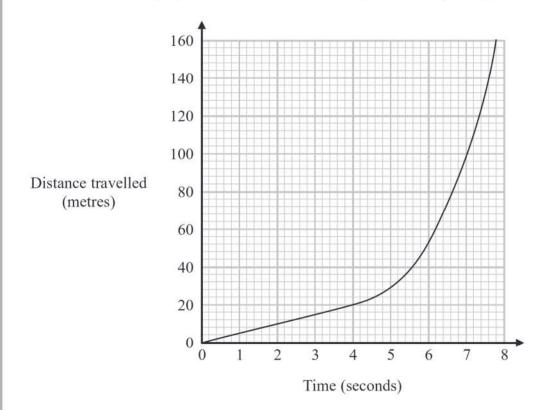
(Total for Question 12 is 2 marks)

DO NOT WRITE IN THIS AREA









Use the graph to estimate the speed of the car at time 5 seconds.

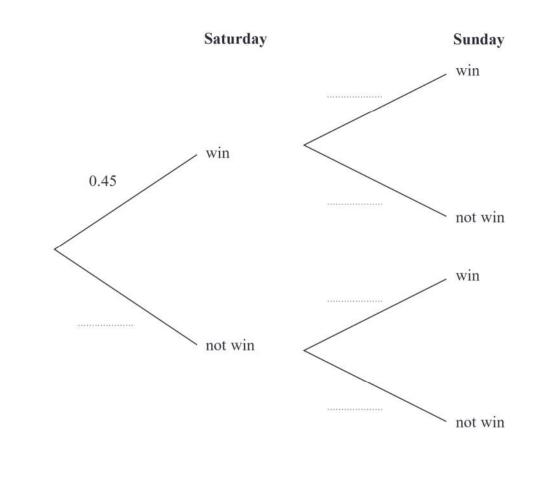
(Total for Question 14 is 3 marks)



## 15 A darts team is going to play a match on Saturday and on Sunday. The probability that the team will win on Saturday is 0.45

If they win on Saturday, the probability that they will win on Sunday is 0.67 If they do **not** win on Saturday, the probability that they will win on Sunday is 0.35

(a) Complete the probability tree diagram.



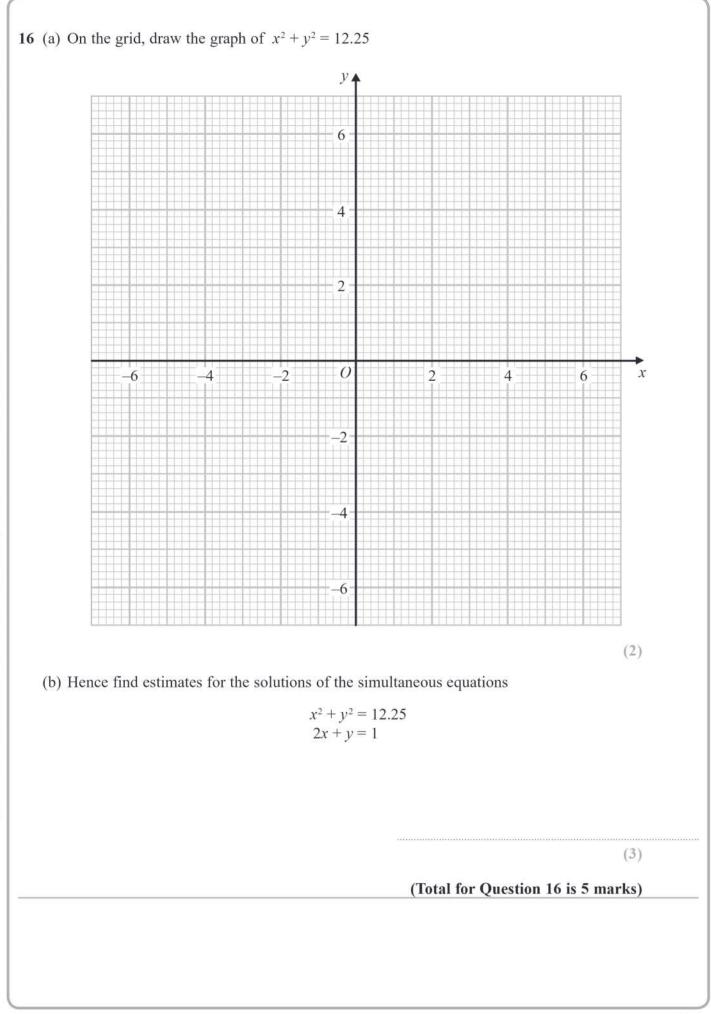
(b) Find the probability that the team will win exactly one of the two matches.

## (3)

(2)

(Total for Question 15 is 5 marks)





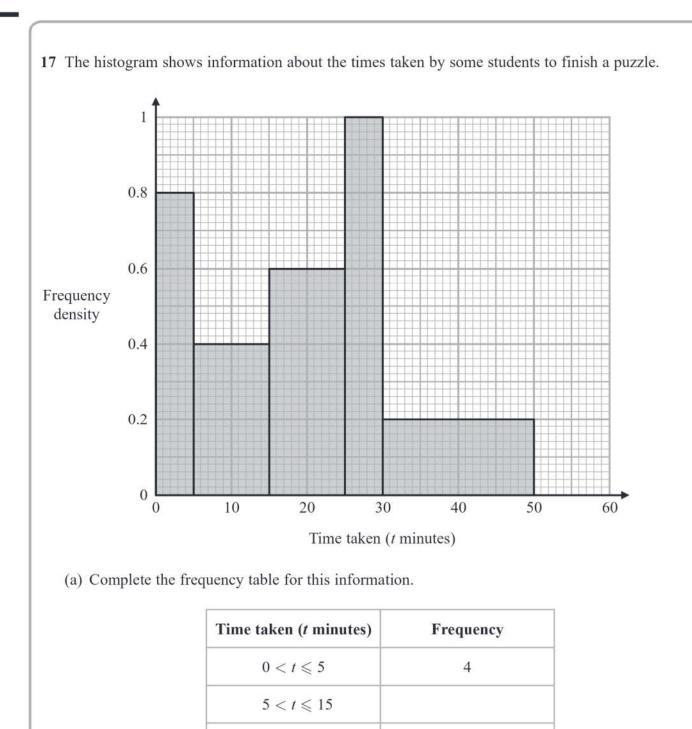
P 4 8 5 2 8 A 0 1 7 2 4

DO NOT WRITE IN THIS AREA

DO NOT WRITE IN THIS AREA

DO NOT WRITE IN THIS AREA

17



 $15 < t \leq 25$ 

 $25 < t \leq 30$ 

 $30 < t \leq 50$ 

<u></u>	-	
ार	ч.	
ಿಗಿತ	ø.	
0.0	20	
	<u> </u>	
_ <b>~</b>	1	
	÷.,	
0.00	-	
	98.)	
`.e∈	-	
0.72	<u> </u>	
~ C	×	
0 N.C	2	
5.CZ	÷.	
	a (	
200	71	
1.66	10	
	÷	
100	-	
100		
ाम	m) i	
22	a.	
102	2	
507	7	
207	ж.	
100	μî.	
- L J	5	
855		
266	10	
1.22		
3		
S de		
0.02	5.	
922		
2 mil		
0.07	<b>(</b> 8)	
5.0M		
	0	
1	5	
1		
1		
Đ	ŋ,	
Đ	2	
Đ	2	
Ð	2	
IN CII	2	
UM CII	2	
IN CII	2	
IIN MAD	0 200	
IID MNE	0 200	
IID MNEP	C ADEA	
IID MNEA	C ADEA	
IID MNEA	C NOCN	
IID MNEA	C NOCN	
IID MNEA	C NOCN	
IID MNEM	0 2002	
IID MNEM	0 2002	
IID MNEM	0 2002	
IID MNEA	0 2002	
IID MNEM	0 2002	
IID ANEA	C NOCN	
IID ANEA	0 2002	
IID MNEA	0 2002	
IID MNEA	0 2002	
IIS ANEA		
IIS AREA	0 2002	
IIS AREA		
IIS AREA		
IIS ANEA		
IIS AREA		
IIS ANEA		
IIS ANEA		
IIS ANEA		

(2)



(b) Find an estimate for the lower quartile of the times taken to finish the puzzle.

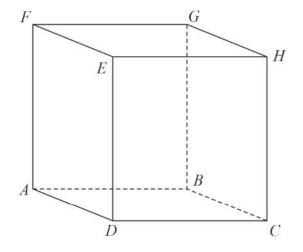
minutes

(2)

(Total for Question 17 is 4 marks)



**18** *ABCDEFGH* is a cuboid.



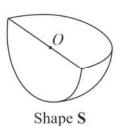
AB = 7.3 cm CH = 8.1 cmAngle  $BCA = 48^{\circ}$ 

Find the size of the angle between *AH* and the plane *ABCD*. Give your answer correct to 1 decimal place.

0

(Total for Question 18 is 4 marks)





<b>Volume of sphere</b> $=\frac{4}{3}\pi r^3$	(
<b>Surface area of sphere</b> = $4\pi r^2$	



The volume of **S** is  $576\pi$  cm<sup>3</sup>

Find the surface area of **S**. Give your answer correct to 3 significant figures. You must show your working.

DO NOT WRITE IN THIS AREA

(Total for Question 19 is 5 marks)



cm<sup>2</sup>

20 Martin did this question.

Rationalise the denominator of  $\frac{14}{2+\sqrt{3}}$ 

Here is how he answered the question.

$$\frac{14}{2+\sqrt{3}} = \frac{14 \times (2-\sqrt{3})}{(2+\sqrt{3})(2-\sqrt{3})}$$
$$= \frac{28-14\sqrt{3}}{4+2\sqrt{3}-2\sqrt{3}+3}$$
$$= \frac{28-14\sqrt{3}}{7}$$
$$= 4-2\sqrt{3}$$

Martin's answer is wrong.

(a) Find Martin's mistake.

Sian did this question.

Rationalise the denominator of  $\frac{5}{\sqrt{12}}$ 

Here is how she answered the question.

$$\frac{5}{\sqrt{12}} = \frac{5\sqrt{12}}{\sqrt{12} \times \sqrt{12}}$$
$$= \frac{5 \times 3\sqrt{2}}{12}$$
$$= \frac{5\sqrt{2}}{4}$$

Sian's answer is wrong.

(b) Find Sian's mistake.

(1)

(1)

(Total for Question 20 is 2 marks)



**21** Jackson is trying to find the density, in g/cm<sup>3</sup>, of a block of wood. The block of wood is in the shape of a cuboid.

He measures

the length as 13.2 cm, correct to the nearest mm the width as 16.0 cm, correct to the nearest mm the height as 21.7 cm, correct to the nearest mm

He measures the mass as 1970 g, correct to the nearest 5 g.

By considering bounds, work out the density of the wood. Give your answer to a suitable degree of accuracy.

You must show all your working and give a reason for your final answer.

**TOTAL FOR PAPER IS 80 MARKS** 

