# \* WORKED SOLUTIONS \*

Surname	Centre Number	Candidate Number
First name(s)		0



### GCSE

C300U20-1





# THURSDAY, 5 NOVEMBER 2020 - MORNING

# MATHEMATICS – Component 2 Calculator-Allowed Mathematics

#### **FOUNDATION TIER**

2 hours 15 minutes

#### **ADDITIONAL MATERIALS**

A calculator will be required for this examination.

A ruler, protractor and a pair of compasses may be required.

#### **INSTRUCTIONS TO CANDIDATES**

Use black ink or black ball-point pen.

Do not use gel pen or correction fluid.

You may use a pencil for graphs and diagrams only.

Write your name, centre number and candidate number in the spaces at the top of this page.

Answer all the questions in the spaces provided.

If you run out of space, use the additional page at the back of the booklet, taking care to number the question(s) correctly.

Take  $\pi$  as 3·142 or use the  $\pi$  button on your calculator.

#### INFORMATION FOR CANDIDATES

You should give details of your method of solution when appropriate.

Unless stated, diagrams are not drawn to scale.

Scale drawing solutions will not be acceptable where you are asked to calculate.

The number of marks is given in brackets at the end of each question or part-question.

You are reminded of the need for good English and orderly, clear presentation in your answers.



NOV20C300U20101

p		
For Exa	aminer's Us	e Only
Question	Maximum Mark	Mark Awarded
1.	4	
2.	5	
3.	6	
4.	4	
5.	4	
6.	4	
7.	3	
8.	6	
9.	3	
10.	7	
11.	6	
12.	7	
13.	2	
14.	6	
15.	5	
16.	6	***************************************
17.	3	
18.	4	
19.	4	
20.	4	
21.	3	
22.	3	
23.	5	***************************************
24.	5	······································
25.	5	**************************************
26.	6	
Total	120	

#### Formula list

Area and volume formulae

Where r is the radius of the sphere or cone, l is the slant height of a cone and h is the perpendicular height of a cone:

Curved surface area of a cone =  $\pi rl$ 

Surface area of a sphere =  $4\pi r^2$ 

Volume of a sphere =  $\frac{4}{3}\pi r^3$ 

Volume of a cone =  $\frac{1}{3}\pi r^2 h$ 

Kinematics formulae

Where a is constant acceleration, u is initial velocity, v is final velocity, s is displacement from the position when t=0 and t is time taken:

$$v = u + at$$

$$s = ut + \frac{1}{2}at^2$$

$$v^2 = u^2 + 2as$$

1.

18

29

94

108

162

343

Examiner only

From the numbers in the list above, write down:

a multiple of 4

[1]

a prime number

[1]

(c) the square root of 324 [1]

324 = 18

(d) a cube number.

 $7^3 = 343$ 



~~~			Examiner
2.	(a)	Use $A = \frac{6B}{8}$ to find the value of $A$ when $B = 34$ . [2]	only

$$A = 6 \times 34 = 25.5$$

The cost to hire a bike is given by the formula:

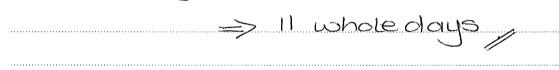
Cost = £14 + £5.75  $\times$  number of whole days hired

Tom has £80 to spend.

He wants to hire a bike for as many days as possible.

For how many whole days can Tom afford to hire a bike? [3]

66-5.75 = 11.478...





Pack of sandwiches £2.74



Apples 62p each

(a) (i) Ami buys a pack of sandwiches and an apple for herself and the same for each of her three children.

How much does this cost altogether?

[3]

(ii) Ami pays with a £20 note.

How much change should she get?

[1]



Drink £1.15

(b)

A 'Meal Deal' gives a pack of sandwiches, an apple and a drink for £3.79. Alex buys one 'Meal Deal'.

How much cheaper is this than buying the three items separately?

[2]



,	Examine
	Only

4. (a) Here are the first four patterns in a sequence.

Pattern

1

3











Draw pattern 5. (i)

[1]

(ii) How many circles will be in pattern 6?

[1]



(iii) Which pattern uses exactly 99 circles? [1]

(b) Here are the first four patterns in a different sequence.

Pattern

1

2


3

4









Write down the rule connecting the number of triangles with the number of squares in each pattern.

Number of triangles = 2 x number of squares



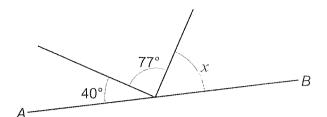


Diagram not drawn to scale

AB is a straight line.

Calculate the size of angle x.

[2]

(b)

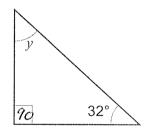


Diagram not drawn to scale

Calculate the size of angle *y*.

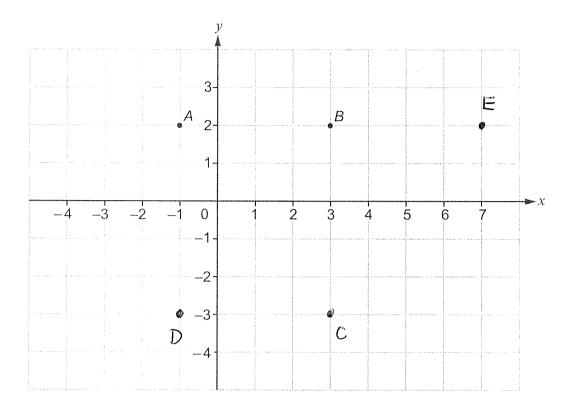
[2]

y = 58 °



Examiner only

**6.** Points *A* and *B* are shown on the 1 cm grid below.



(a) ABCD is a rectangle with area  $20 \, \text{cm}^2$ .

Mark the points C and D on the grid.

[2]

 $AB = 4 \Rightarrow BC = 5$ 

(b) (i) B is the midpoint of AE.

Mark the point *E* on the grid.

[1]

(ii) Write down the coordinates of the point  ${\it E.}$ 

[1]

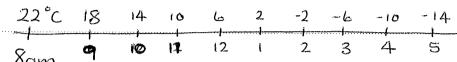
.....

E is the point (  $\frac{7}{2}$  ,  $\frac{2}{2}$  )

7. (a) At 8 a.m. the temperature in a new freezer is 22 °C. The temperature decreases at 4 °C per hour.

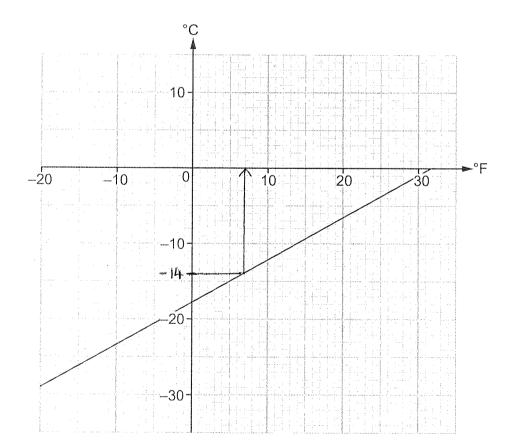
At what time will it reach -14 °C?

[2]



5pm //

(b) The graph below can be used to convert between degrees Fahrenheit (°F) and degrees Celsius (°C).



Use the graph to convert the temperature  $-14\,^{\circ}\text{C}$  to  $^{\circ}\text{F}$ .

[1]






A se	t of raffle tickets numbered 1 to 500 are <u>all sold</u> at a charity event. ket, picked at random, wins the only prize.	
(a)	What is the probability that the number on the winning ticket is 20?	[1]
, ,	1	
	500	
(b)	What is the probability that the number on the winning ticket is greater than 200?	[1]
	500-200=300 300	
	500	
(c)	Ben has bought 8 of the tickets. He says,	
	"I have a 50% chance of winning because either I win or I don't win."	
	Is Ben correct?	
	Yes No V	
	Explain your answer.	[1]
H	e any has 8 tickets, so the chance	
0	= only has $8$ tickets, so the chance Furning is very small = $\frac{8}{500}$ whi	ch
is	s less than 50%	
(d)	The probability that Zac wins the prize is 0.01.	
	(i) What is the probability that Zac does <b>not</b> win the prize?	[1]
	1.0-0.01 = 0.99	
	(ii) How many raffle tickets does Zac have?	[2]
	L = 5 He has 5 tickets.	



9. Fabric is sold from rolls. All the rolls contain fabric of the same width. Any length can be cut from a roll of fabric.

Tien buys:

- a 1.8 m length of flowered fabric,
- a 3.2 m length of plain fabric.

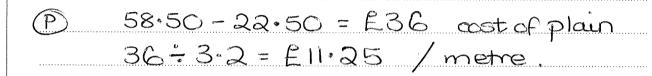


Flowered fabric costs £12.50 for one metre. Tien spends £58.50 altogether.

Show that plain fabric costs £11.25 for one metre.

[3]

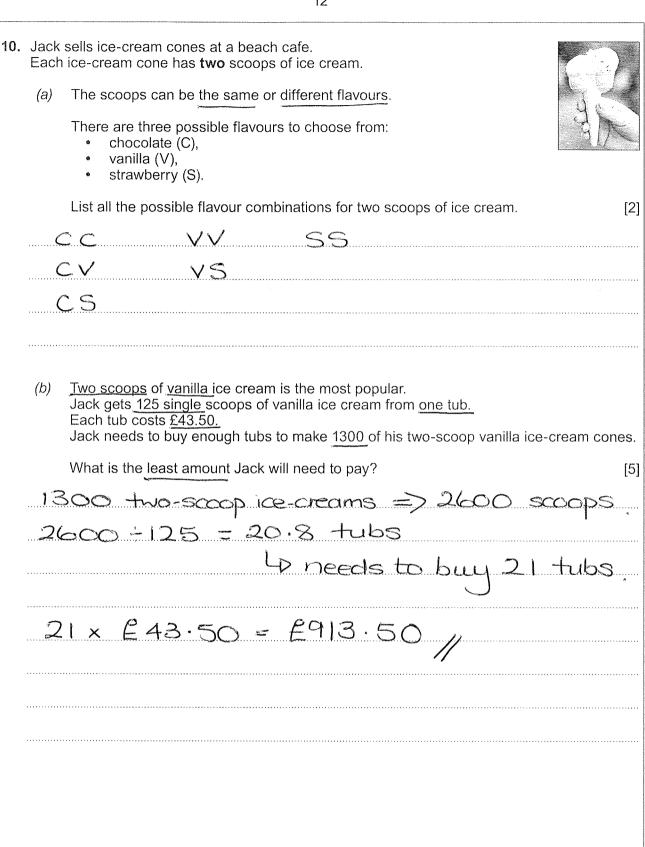




C300U20



Examiner only





11. (a) The original price of a car is £6500. It is sold at a 12.5% discount.

[3]

Emma borrows £875 to pay for a new computer. She pays simple interest on the loan at 6% per year for 3 years.

Calculate the total amount of interest Emma pays.

[2]

Asha buys a bike. She sells it for three times what she paid for it.

What percentage profit has Asha made?

Examiner only

**12.** (a) Two taxi drivers record the number of miles they each drive on 12 days. The results are shown in the table below.

		THE TITLE OF THE STATE OF THE S	N	/liles drive	n		Note: The second	- Commission (Cold Bridge) completely by Advantage Cold Cold Cold Cold Cold Cold Cold Cold
ANTI-PROPERTY AND ANTI-PROPERT	Ва	rry				San	nira	
160	171	171	175	11.8	(161)	172	174	174
177	182	188	189	. : 113	180	181	185	186
190	191 	<b>5</b> 193	208		192	192 	33 196 	203

(i) Use the data to complete this table.

[2]

	Barry	Samira
Range	48	42
Median	185	183

 $\frac{182+188}{2} = 185 \qquad 203-161 = 42$ 

(ii) Which taxi driver drove a more consistent number of miles each day? Give a reason for your answer.

[1]

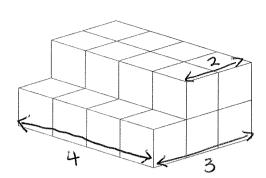
Samira - because the range is smaller,

Ξ	Х	a	r	n	į	r	)	e	
		Ç	r	ı	١	/			

(b)	Tanya is also a taxi driver.  Last month she drove 3405 miles.
	She says,
	"That means that I drive over 40000 miles in a year!"
	(i) Show how Tanya could be correct. [2]
	3405 × 12 = 40 860 > 40 000
	(ii) State <b>one</b> assumption Tanya has made. Explain how this has affected the answer. [2
	Assumption: She has assumed that she'll
	drive the same amount each month.
	Explanation: If other months are bosier then she will drive futher.



13. (a) This solid prism is made from identical cubes. Each cube has sides of length 1 cm.



Base = 4×3 = 12 Top = 2×4 = 8 Total = 20cm<sup>3</sup>

Give the dimensions of a cuboid that could be made with the same number of cubes. [1]

 $5 \times 2 \times 2$ 

[OB 1×4×5, 1×2×10, 1×1×20]

(b) The total surface area of a different cube is 144 cm<sup>2</sup>.



6 faces.

To work out the side length of this cube, Mai does the following calculations:

$$\sqrt{144} = 12$$

$$12 \div 6 = 2$$

Correct method 144 - 6 = 24 cm<sup>2</sup> Area each face

 $\sqrt{24} = 4.898$  Length one side

Mai's method is incorrect.

Explain the mistake that Mai has made.

[1]

mai should have divided by 6 first and then JANS.

14.

		1×6	$\mathcal{V}$
Use:	1 m	nile = 1	·6km
	K	1:6	J

Examiner only



(a)	The	Earth	travels	around	the	Sun	at:	30 km	per	second
-----	-----	-------	---------	--------	-----	-----	-----	-------	-----	--------

Convert 30 km per second into miles per second.

[2]

1 sec

18.75 miles/sec

The diagram shows a field. It has an area of 1 square mile. (b)

1-6 km 1 mile

1 mile 1.6km

Diagram not drawn to scale

What is the area of the field in square kilometres?

[2]

Isquare mile = 1.6×1.6 square km

(ii) The surface area of the Earth is about two hundred million square miles.

Calculate the surface area of the Earth in square kilometres.

[2]

200 000 000 square miles.

Vx2.56

512 000 000 square kilometres

512 million square km



15. Nadia is going to drive from her home to a meeting in Newcastle.



Her route can be approximated using a straight line.

She plans to leave home at 6 a.m.

She wants to arrive in Newcastle at 11:45 a.m.

[5]

What must Nadia's average speed be for her to get to Newcastle on time? Give your answer in miles per hour.

5hrs 45mins = 5.75 hrs

Distance: 4.9 cm = 4.9 x 50 = 245 miles

Ans in range 40-43.

(a) 135 women and 150 men were asked to complete a survey. 44 of the women completed the survey. 32% of the men completed the survey.  Which of the following statements is correct? You must show all your working.  A greater proportion of men than women completed the survey.  A greater proportion of women than men completed the survey.  Women: 44 × 100 = 32.592%  135  Men: 32%  Cor 32 × 135 = 432 women < 44  (b) 225 people took part in a different survey. 40% were women. 20% of the women were over 50 years of age. How many women over 50 years of age took part in this survey?  48% of 225 = 40 × 225 = 90 women.  20%. of 90 = 20 × 90 = 18 women > 50 yers.	(a) 135 women and 150 men were asked to complete a survey. 44 of the women completed the survey. 32% of the men completed the survey.  Which of the following statements is correct? You must show all your working.  A greater proportion of men than women completed the survey.  A greater proportion of women than men completed the survey.  Women: 44 × 100 = 32.592%  135  Men: 32%.  [OR 32 × 135 = 432 women < 44]  (b) 225 people took part in a different survey. 40% were women. 20% of the women were over 50 years of age. How many women over 50 years of age took part in this survey?  [3]  H8%. of 225 = 40 × 225 = 90 women.  20%. of 90 = 20 × 90 = 18 women > 50 yrs					
You must show all your working. [3]  A greater proportion of men than women completed the survey.  A greater proportion of women than men completed the survey.  Women: $44 \times 100 = 32.592\%$ 135  Men: $32\%$ [OR: $32\times155 = 432$ women < 44]  (b) 225 people took part in a different survey. 40% were women. 20% of the women were over 50 years of age.  How many women over 50 years of age took part in this survey?  [3]  H8% of $225 = 40 \times 225 = 90$ women.  20%. of $90 = 20 \times 90 = 18$ women > 50 yrs.	You must show all your working.  A greater proportion of men than women completed the survey.  A greater proportion of women than men completed the survey.  Women: $44 \times 100 = 32.592\%$ 135  Men: $32\%$ Cor. $32\times155 = 43.2$ women < $44$ (b) 225 people took part in a different survey.  40% were women. 20% of the women were over 50 years of age.  How many women over 50 years of age took part in this survey?  [3] $48\%$ of $225 = 40 \times 205 = 90$ women.  20%. of $90 = 20 \times 90 = 18$ women > 50 yrs.		(a)	44 of the women completed the survey.		Ex
A greater proportion of women than men completed the survey.  Women: $\frac{44}{135}$ x 100 = 32.592%  Men: $32\%$ OR: $32\%$ x 155 = 43.2 women < 44  (b) 225 people took part in a different survey.  40% were women.  20% of the women were over 50 years of age.  How many women over 50 years of age took part in this survey?  [3] 48% of $225 = \frac{40}{100} \times 225 = 90$ women.  20%. of $90 = 20 \times 90 = 18$ women > 50 y is	A greater proportion of women than men completed the survey.  Women: $\frac{44}{135}$ x 100 = 32.592%.  Men: $32\%$ .  OR: $32\%$ x 155 = 43.2 women < 44  (b) 225 people took part in a different survey.  40% were women.  20% of the women were over 50 years of age.  How many women over 50 years of age took part in this survey?  [3] $48\%$ . of $225 = 40$ x $225 = 90$ women.  20%. of $90 = 20$ x $90 = 18$ women > 50 y is.					[3]
Women: $44 \times 100 = 32.592\%$ $135$ Men: $32\%$ [OR: $32 \times 135 = 432$ women < $44$ ]  (b) 225 people took part in a different survey. $40\%$ were women. $20\%$ of the women were over 50 years of age.  How many women over 50 years of age took part in this survey?  [3] $48\%$ of $225 = 40 \times 225 = 90$ women. $20\%$ of $90 = 20 \times 90 = 18$ women > $50\%$	Women: $44 \times 100 = 32.592\%$ $135$ Men: $32\%$ [OR: $32 \times 135 = 432$ women < $44$ ]  (b) 225 people took part in a different survey. $40\%$ were women. $20\%$ of the women were over 50 years of age.  How many women over 50 years of age took part in this survey?  [3] $48\%$ of $225 = 40 \times 225 = 90$ women. $20\%$ of $90 = 20 \times 90 = 18$ women > $50\%$			A greater proportion of men than women completed the survey.		
Men: $32\%$ .  [OR $32\times155=43.2$ women < $44$ ]  (b) 225 people took part in a different survey. 40% were women. 20% of the women were over 50 years of age.  How many women over 50 years of age took part in this survey?  [3] $48\%$ of $225=40\times205=90$ women. $20\%$ of $90=20\times90=18$ women > $50$ yrs.	Men: $32\%$ .  [OR $32\times155=43.2$ women < $44$ ]  (b) 225 people took part in a different survey. 40% were women. 20% of the women were over 50 years of age.  How many women over 50 years of age took part in this survey?  [3] $48\%$ of $225=40\times205=90$ women.  20% of $90=20\times90=18$ women > $50$ yrs.			A greater proportion of women than men completed the survey.		
[OR $32 \times 136 = 432$ women < $44$ ]  (b) 225 people took part in a different survey. 40% were women. 20% of the women were over 50 years of age.  How many women over 50 years of age took part in this survey?  [3] $48\%$ of $225 = 40 \times 225 = 90$ women. $20\%$ of $90 = 20 \times 90 = 18$ women > $50\%$	[OR $32 \times 136 = 432$ women < $44$ ]  (b) 225 people took part in a different survey. 40% were women. 20% of the women were over 50 years of age.  How many women over 50 years of age took part in this survey?  [3] $48\%$ of $225 = 40 \times 225 = 90$ women. $20\%$ of $90 = 20 \times 90 = 18$ women > $50$ yrs.		<b>ہ</b>	omen: $44 \times 100 = 32.592\%$		,
[or $32 \times 135 = 432$ women < $44$ ]  (b) 225 people took part in a different survey. 40% were women. 20% of the women were over 50 years of age.  How many women over 50 years of age took part in this survey?  [3] $48\%$ of $225 = 40 \times 225 = 90$ women.  20% of $90 = 20 \times 90 = 18$ women > 50 yrs	[or $32 \times 135 = 432$ women < $44$ ]  (b) 225 people took part in a different survey. 40% were women. 20% of the women were over 50 years of age.  How many women over 50 years of age took part in this survey?  [3] $48$ /. of $225 = 40 \times 225 = 90$ women.  20% of $90 = 20 \times 90 = 18$ women > 50 yrs.	•	N	en : 32%		
40% were women. 20% of the women were over 50 years of age.  How many women over 50 years of age took part in this survey? [3] $48\%$ of $225 = 40 \times 225 = 90$ women $100$ $20\%$ of $90 = 20 \times 90 = 18$ women $> 50\%$ s $100$	40% were women. 20% of the women were over 50 years of age.  How many women over 50 years of age took part in this survey? [3] $48\%$ of $225 = 40 \times 225 = 90$ women $100$ $20\%$ of $90 = 20 \times 90 = 18$ women $> 50\%$	,			44	
$20\%$ of $90 = 20 \times 90 = 18$ women > 50 yrs	$20\%$ of $90 = 20 \times 90 = 18$ women > 50 yrs		(b)	40 % were women. 20 % of the women were over 50 years of age.		[3]
$\frac{207.0 + 90 = 20 \times 90 = 18 \text{ women } > 50 \text{ yrs}}{100}$	$\frac{207.0 + 90 = 20 \times 90 = 18 \text{ women } > 50 \text{ yrs}}{100}$		48	% of $225 = \frac{40}{100} \times 225 = 90$ wome	n	••••
			QC	$\frac{100}{100} = \frac{20 \times 40}{100} = 18$ women	> 50	415

17.







200 ml	375 ml	500 ml
98p	£1.80	£2.30

Which size of bottle offers the best value for money?

200 ml

375 ml

500 ml

Show how you decide.

 $\left(\begin{array}{ccc}
200 \text{ml} & \rightarrow 98 \text{ p} \\
\downarrow \div 200 & \text{lml} & \rightarrow 0.49 \text{ p}
\end{array}\right) \div 200$   $\left(\begin{array}{ccc}
500 \text{ml} & \rightarrow 230 \text{ p} \\
\downarrow \div 500 \text{ lml} & \rightarrow 0.46 \text{ p}
\end{array}\right) \div 500$ 

Examiner only

375 ml  $\rightarrow$  180p) +375 500 ml is best  $($^{$\pm$375}$  Iml  $\rightarrow$  0.48p Value

Tany other compansion of price for same quantity

Examiner only

18. (a) Sam and Jody share £366 in the ratio 1:3.

How much money does Jody get?

[2]

Total

366 ÷ 4 = 91.5

Jody gets £ 274.50

(b) Maria is 4 years old. She is half Connor's age. > Connor is & years old

What will be the ratio of their ages in 2 years' time? Give your answer in its simplest form.

[2]

Maria's age : Connor's age will be 3 : 5

19. *n* is a whole number where  $-4 \le 2n < 6$ . Write down all the possible values of n.


[2]

 $-\frac{4}{2} < \frac{2n}{2} < \frac{6}{2}$ 

 $-2 \le n \le 3$  Possible values -2, -1, 0, 1, 2

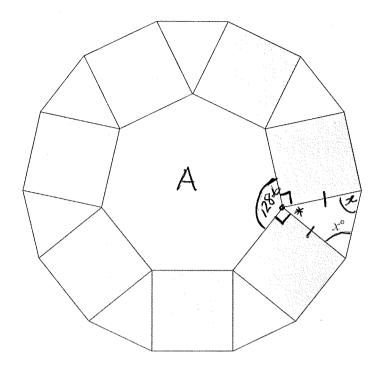
(b) Represent the inequality  $23 < x \le 28$  on this number line.

[2]



20.

Examiner only



This pattern is made from a regular seven-sided polygon surrounded by squares and isosceles triangles.

Show that the value of  $\boldsymbol{x}$  is 64·3 correct to 1 decimal place.

[4]

You must show all your working.

Exterior angle of 
$$A = \frac{360}{n} = \frac{360}{7} = 51.428571$$

Interior angle of A = 180-51.428... = 128.571428

$$\frac{180-51.4}{2} = x = 64.285714 = 64.3^{\circ} (1dp)$$



21. Rashid plays a game.

Each time he can score 1 point, 5 points or 10 points.

The table shows the probability of each outcome.

Points	Probability
1	0.80
5	0·15
10	0.05

Rashid plays the game 40 times.

How many times does he expect to score more than 1 point?

[3]

40×0·2 = 8

22. A cylindrical glass contains 500 cm<sup>3</sup> of water. The glass has an internal radius of 3.5 cm.



[3]

Calculate the height of the water in the glass.



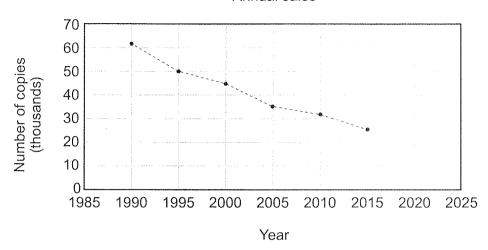
$$\pi \times 3.5^2 \times h = 500$$

$$h = \frac{500}{\pi x \cdot 3.5^2}$$



23. The graph shows the number of copies of a local newspaper sold over a 25-year period.





(a) (i) Eva uses the graph to predict that about 10 thousand newspapers will be sold in 2025.

Explain why her prediction may not be reliable.

[1]

10 years ahoad is too far to predict

(ii) Between 1990 and 2015, sales of the local newspaper fell from 62 000 to 26 000.

What was the percentage decrease in sales?

[2]

[2]

$$\frac{62000 - 26000}{62000}$$
 x100 = 58.1% decirase

(b) The ratio of adults who read news online to those who do not is 16 : 9. The adult population of the UK is about 52000000.

Calculate an estimate of the number of adults in the UK who read news online.

\_\_\_\_

Online readers: Not online

e Total 25

1 part

x 2.08 mill

52 000 000

52 million =2.08 m

3 3 280 000



Examiner only

# 24. ABCD is a parallelogram. -> opposite angles are the same

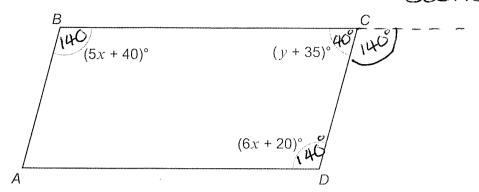


Diagram not drawn to scale

Work out the value of x and the value of y. You must show all your working.

[5

You must show all your working.  

$$6x + 20 = 5x + 40$$

$$\frac{-5x}{5c + 20} = \frac{-5x}{40}$$

$$y + 35 = 40$$
  
 $-35 - 35$ 

$$x = 20$$
  $y = 5$ 

Examiner only

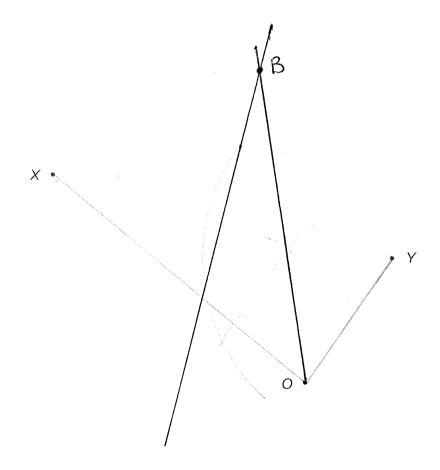
## **25.** Cheng stands at *O* and rolls a ball along the horizontal ground.

- The ball stops at point B, which:
  is equidistant from X and Y,
  lies on the bisector of angle XOY.

Use a ruler and a pair of compasses to construct suitable lines and arcs to show the position of point B.

Construction arcs must be clearly shown.

[5]





© WJEC CBAC Ltd.



26. The diagram shows two right-angled triangles.

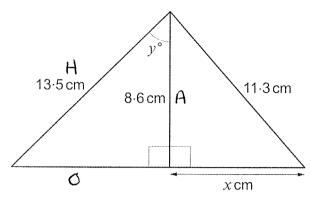


Diagram not drawn to scale

	6	a)	Calculate	the	value	of	x.
--	---	----	-----------	-----	-------	----	----

[3]

$$x^2 = 11.3^2 - 8.6^2$$

$$\infty = \sqrt{53.73}$$

$$x = 7.33$$

$$x = 7.3 \, \text{cm}$$

Udp

(b)	Calculate	the	value	of v.
(~)	Odiodiato	uic	value	O(y)

[3]

$$\cos y = \frac{8.6}{13.5}$$

$$y = \cos^{-1}\left(\frac{8.6}{13.5}\right)$$

$$y = 50.428...$$



Question number	Additional page, if required. Write the question number(s) in the left-hand margin.	Examiner only
		HORAN MARIANTA
		TOTAL DESCRIPTION
		THE PROPERTY OF THE PROPERTY O
THE CONTRACTOR OF THE CONTRACT		
	· · · · · · · · · · · · · · · · · · ·	····
THE PROPERTY OF THE PROPERTY O		TERROCOCCOCCOCCOCCOCCOCCOCCOCCOCCOCCOCCOCC
TO COMPANY OF THE PARTY OF THE		
		Total Columnia de la columna d

