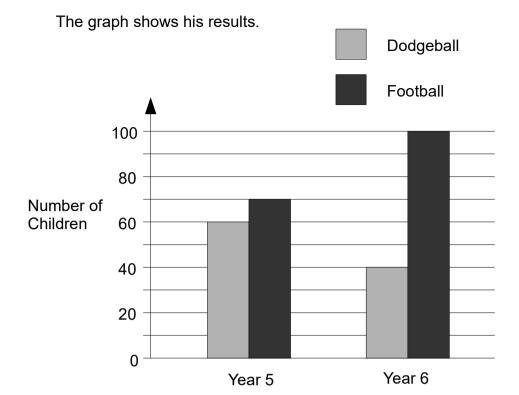

1

Gary asks the children is years 5 and 6 whether they want to play dodgeball or football.



Altogether, how many children chose to play dodgeball?




1 mark

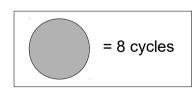
How many more year 6 children than year 5 children chose football?

1 mark

This pictogram shows the number of cycles sold in a shop on Monday.

Monday **Day**



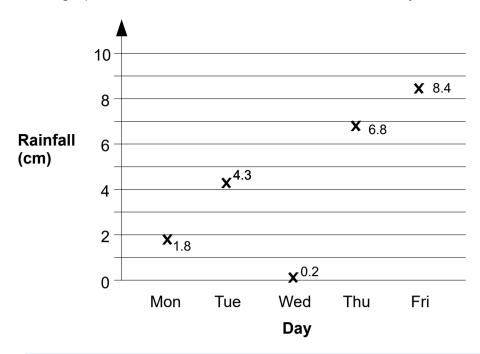


Number of cycles sold

How many cycles did the shop sell on Monday?

3

This graph shows the amount of rainfall in cm for 5 days.

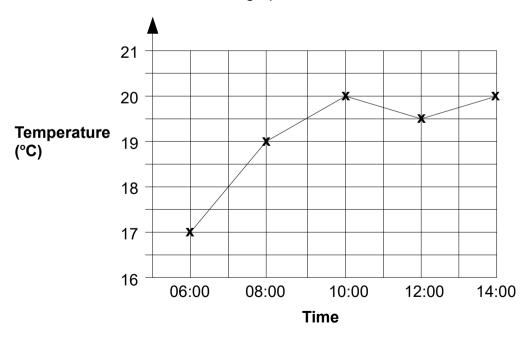


For what fraction of the five days was there more than 5cm of rainfall?



1 mark

Maz recorded the temperatures in her classroom during the day. Her results are on the line graph below.



What was the difference between the temperatures at 10:00 and 12:00?

°C